

DAILY SPICES REPORT

20 May 2025

- JEERA
- DHANIYA
- TURMERIC



Kedia Stocks & Commodities Research Pvt. Ltd.





NCDEX Future Market Update

Commodity	Expiry	Open	High	Low	Close	% Change
TURMERIC	20-Jun-25	14,600.00	14,646.00	14,452.00	14,574.00	-0.41
TURMERIC	20-Aug-25	14,666.00	14,798.00	14,400.00	14,580.00	-1.21
JEERA	20-Jun-25	21,900.00	21,900.00	21,115.00	21,240.00	-1.03
JEERA	18-Jul-25	21,445.00	21,445.00	21,400.00	21,420.00	-1.72
DHANIYA	20-Jun-25	7,084.00	7,130.00	7,052.00	7,124.00	0.54
DHANIYA	18-Jul-25	7,140.00	7,204.00	7,132.00	7,182.00	0.39

Spot Market Update

Commodity	Place	Price	% Chg
Jeera	उंझा	21,616.40	-0.78
Jeera	जोधपुर	22,250.00	0
Dhaniya	गोंडल	7,245.75	0.29
Dhaniya	कोटा	7,737.55	2.32
Turmeric (Unpolished)	निजामाबाद	13,721.95	-0.32
Turmeric (Farmer Polished)	निजामाबाद	14,523.65	-0.54

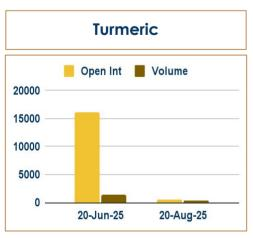
Currency Market Update

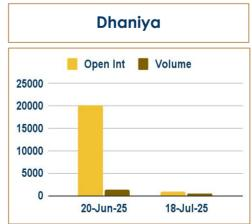
Currency	Country	Rates
USDINR	India	85.46
USDCNY	China	7.21
USDBDT	Bangladesh	122.00
USDHKD	Hongkong	7.82
USDMYR	Malaysia	4.29
USDAED	UAE	3.67
EURUSD	Europe	1.12

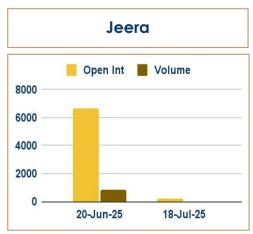
Open Interest Snapshot

Commodity	Expiry	% Change	% Oi Change	Oi Status
TURMERIC	20-Jun-25	-0.41	-0.28	Long Liquidation
TURMERIC	20-Aug-25	-1.21	41.10	Fresh Selling
JEERA	20-Jun-25	-1.03	2.35	Fresh Selling
JEERA	18-Jul-25	-1.72	8.77	Fresh Selling
DHANIYA	20-Jun-25	0.54	0.40	Fresh Buying
DHANIYA	18-Jul-25	0.39	52.99	Fresh Buying

OI & Volume Chart








Page No. 2











Technical Snapshot



BUY JEERA JUN @ 21200 SL 20900 TGT 21500-21800. NCDEX

Spread JEERA JUL-JUN 180.00

Observations

Jeera trading range for the day is 20630-22210.

Jeera prices dropped due to lower buying and weak export demand.

The current season is expected to have similar production levels as last year due to better crop conditions.

In Feb 2025 around 12,996.88 tonnes of jeera were exported as against 17,083.31 tonnes in Jan 2025 showing a drop of 23.92%.

In Unjha, a major spot market, the price ended at 21616.4 Rupees dropped by -0.78 percent.

Trading Levels

Commodity	Expiry	Close	R2	R1	PP	\$1	\$2
JEERA	20-Jun-25	21,240.00	22210.00	21730.00	21420.00	20940.00	20630.00
JEERA	18-Jul-25	21,420.00	21460.00	21440.00	21420.00	21400.00	21380.00









Technical Snapshot



BUY DHANIYA JUN @ 7050 SL 6950 TGT 7150-7250. NCDEX

Spread

DHANIYA JUL-JUN

58.00

Observations

Dhaniya trading range for the day is 7024-7180.

Dhaniya gains on short covering after prices dropped due to higher arrivals

Total coriander arrivals declined significantly to 34,400 bags as against 40,700 bags recorded in the previous session.

A large amount of old stock coming into the market as well as new crop weighed on prices.

In Gondal, a major spot market, the price ended at 7245.75 Rupees gained by 0.29 percent.

Trading Levels

Commodity	Expiry	Close	R2	R1	PP	\$1	\$2
DHANIYA	20-Jun-25	7,124.00	7180.00	7152.00	7102.00	7074.00	7024.00
DHANIYA	18-Jul-25	7,182.00	7244.00	7212.00	7172.00	7140.00	7100.00









Technical Snapshot



SELL TURMERIC JUN @ 14750 SL 14900 TGT 14400-14200. NCDEX

Spread

URMERIC AUG-JUN

6.00

Observations

Turmeric trading range for the day is 14364-14752.

Turmeric dropped due to increased arrivals and owing to weak export enquiries.

However downside seen limited amid persistent concerns about low arrivals and lower production estimates.

Turmeric exports during Apr – Feb 2025, jump by 11.51 percent at 161,229.56 tonnes as compared to Apr – Feb 2024.

In Nizamabad, a major spot market, the price ended at 14523.65 Rupees dropped by -0.54 percent.

Trading Levels

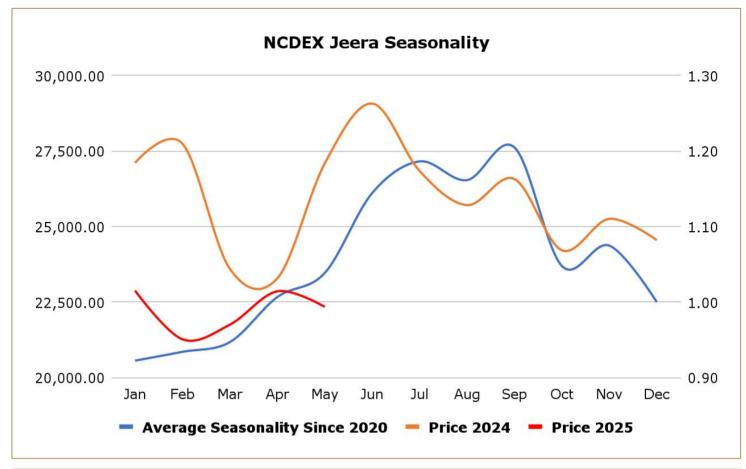
Commodity	Expiry	Close	R2	R1	PP	S 1	S2
TURMERIC	20-Jun-25	14,574.00	14752.00	14664.00	14558.00	14470.00	14364.00
TURMERIC	20-Aug-25	14,580.00	14990.00	14784.00	14592.00	14386.00	14194.00

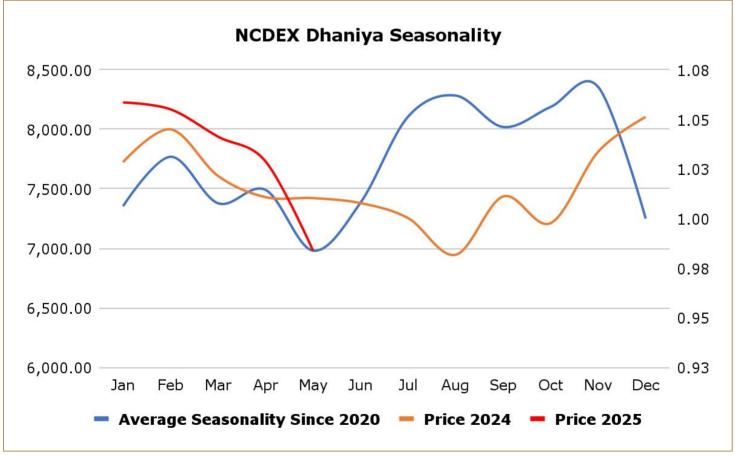














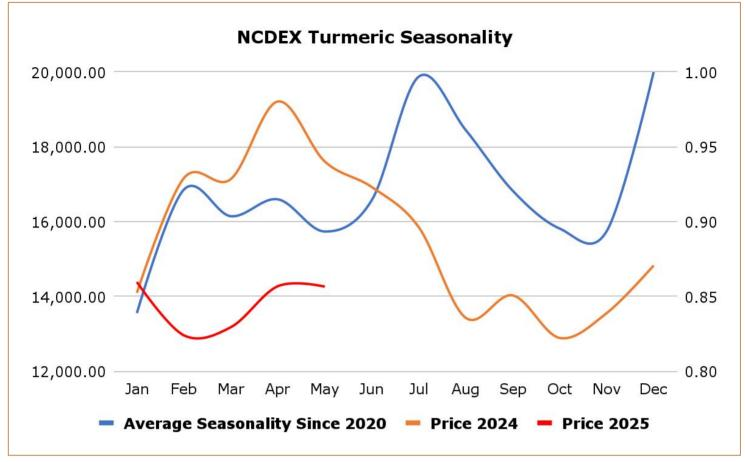


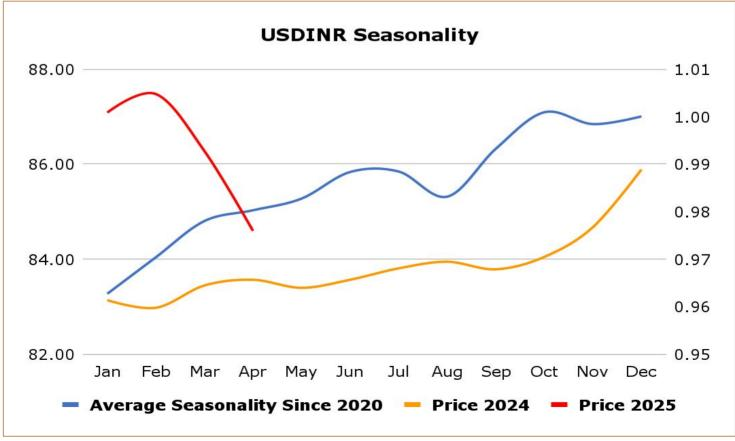




















This Report is prepared and distributed by Kedia Stocks & Commodities Research Pvt Ltd. Our SEBI REGISTRATION NUMBER - INH000006156. for information purposes only. The recommendations, if any, made herein are expressions of views and/or opinions and should not be deemed or construed to be neither advice for the purpose of purchase or sale through KSCRPL nor any solicitation or offering of any investment /trading opportunity. These information/opinions/ views are not meant to serve as a professional investment guide for the readers. No action is solicited based upon the information provided herein. Recipients of this Report should rely on information/data arising out of their own investigations. Readers are advised to seek independent professional advice and arrive at an informed trading/investment decision before executing any trades or making any investments. This Report has been prepared on the basis of publicly available information, internally developed data and other sources believed by KSCRPL to be reliable. KSCRPL or its directors, employees, affiliates or representatives do not assume any responsibility for or warrant the accuracy, completeness, adequacy and reliability of such information/opinions/ views. While due care has been taken to ensure that the disclosures and opinions given are fair and reasonable, none of the directors, employees, affiliates or representatives of KSCRPL shall be liable for any direct, indirect, special, incidental, consequential, punitive or exemplary damages, including lost profits arising in any way whatsoever from the information/opinions/views contained in this Report. The possession, circulation and/or distribution of this Report may be restricted or regulated in certain jurisdictions by appropriate laws. No action has been or will be taken by KSCRPL in any jurisdiction (other than India), where any action for such purpose (s) is required. Accordingly, this Report shall not be possessed, circulated and/ or distributed in any such country or jurisdiction unless such action is in compliance with all applicable laws and regulations of such country or jurisdiction. KSCRPL requires such a recipient to inform himself about and to observe any restrictions at his own expense, without any liability to KSCRPL. Any dispute arising out of this Report shall be subject to the exclusive jurisdiction of the Courts in India.



KEDIA STOCKS & COMMODITIES RESEARCH PVT LTD

Mumbai, India

SEBI REGISTRATION NUMBER - INHO00006156

For more details, please contact: +91 93234 06035 / 96195 51022

Email: info@kediaadvisory.com